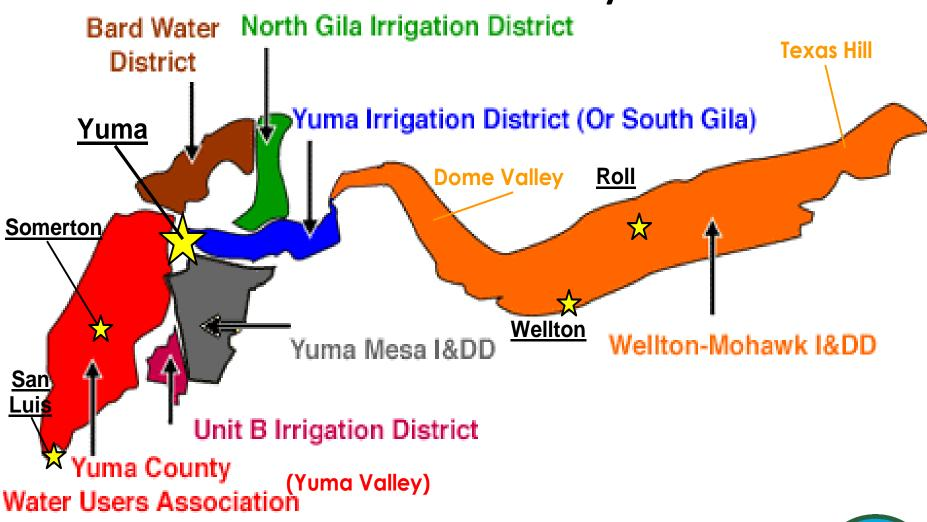
Yuma County Market Trends

Bill Moody Robert J. Moody Appraisers



Yuma County





Yuma County Irrigation

Irrigation	Size in	2018 Operation &	
District Name	Irrigable Acres	Maintenance Fees.	
Yuma Project			
Yuma Valley (YCWUA)	50,000	\$102, includes first 5 acre feet & IID fee	
Bard Valley (BWD)	15,000	\$134, includes first 5 acre feet & const repayment	
Unit 'B'	3,300	\$174.68, includes first 10 acre feet	
Gila Project			
North Gila Valley	6,000	\$68, includes first 5 acre feet	
South Gila Valley (YID)	12,000	\$68, includes first 5 acre feet & IID fee	
Wellton Mohawk	60,000	\$98, includes first four acre feet	
Yuma Mesa	<u>19,200</u>	\$85, includes first 9 acre feet	
Total Acreage	165,500		



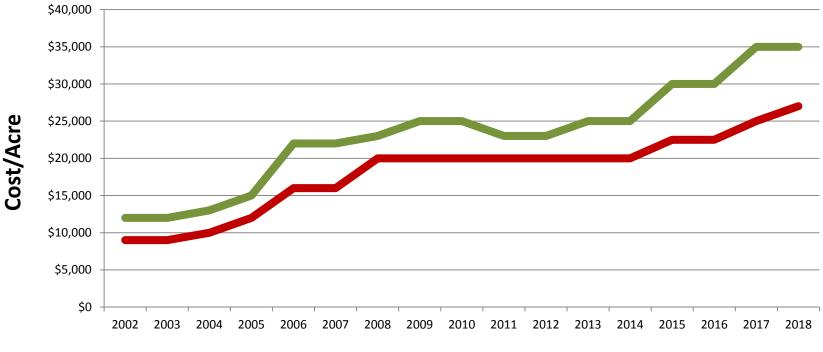
Values & Rent Rates For Irrigated Farmland in Yuma County & Bard Valley, February 2018

Location	Value	Sale Price	Annual	Rent Rates
	Per Acre	Activity / Trends	Cash Rents	Activity / Trends
Upper Yuma Valley	\$32,000 - \$38,000	Active / Stable	\$825 - \$975	Active / Upward
Lower Yuma Valley	\$30,000 - \$34,000	Active / Upward	\$700 - \$850	Active / Upward
North & South				
Gila Valleys	\$32,000 - \$38,000	Limited / Stable	\$825 - \$975	Active / Upward
Yuma Mesa Districts	\$15,000 - \$20,000	Active / Stable	\$125 - \$200	Limited / Stable
Wellton-Mohawk Irrigation District				
Dome Valley	\$25,000 - \$34,000	Limited / Stable	\$650 - \$825	Active / Stable
Wellton area	\$15,500 - \$26,000	Active / Upward	\$450 - \$735	Active / Stable
Roll area	\$14,000 - \$18,000	Active / Upward	\$350 - \$600	Active / Stable
Texas Hill	\$11,000 - \$14,000	Limited / Upward	\$350 - \$475	Active / Upward
Wellton Mesa	\$9,000 - \$11,500	Limited / Stable	\$200 - \$250	Limited / Stable
Bard Valley, CA.				
Irrigated Farmland	\$27,000 - \$35,000	Limited / Upward	\$750 - \$900	Active / Stable
Medjool Dates	\$60,000 - \$100,000	Limited / Stable	\$.45 - \$.50/lb	Active / Down



Bard Valley, CA. Irrigated Farmland

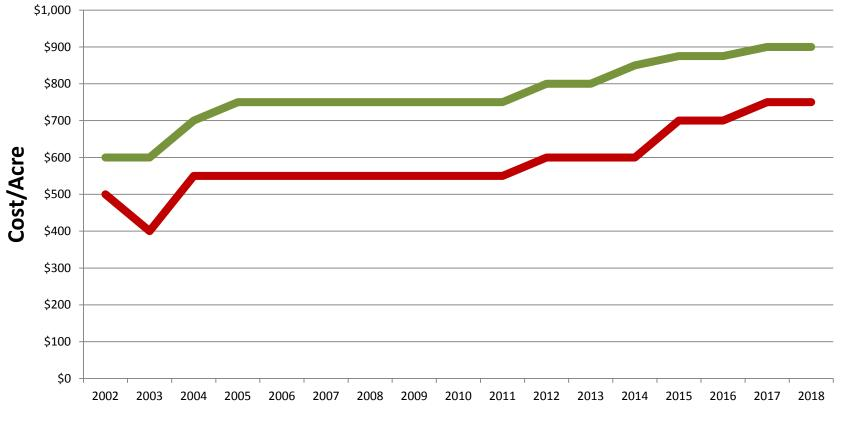
Sale Price/Acre





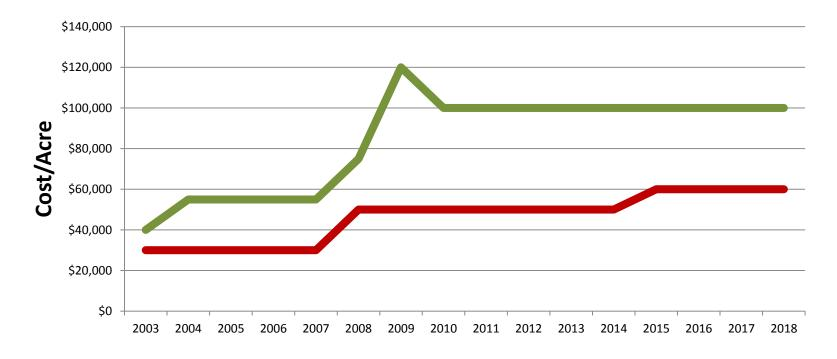
Bard Valley, CA. Irrigated Farmland







Medjool Dates

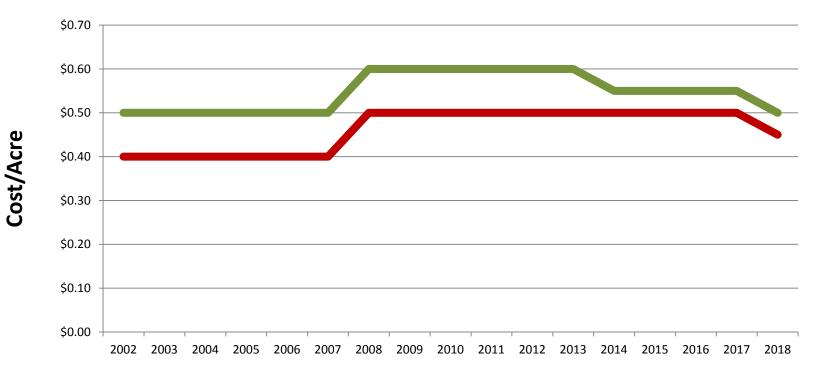


Year



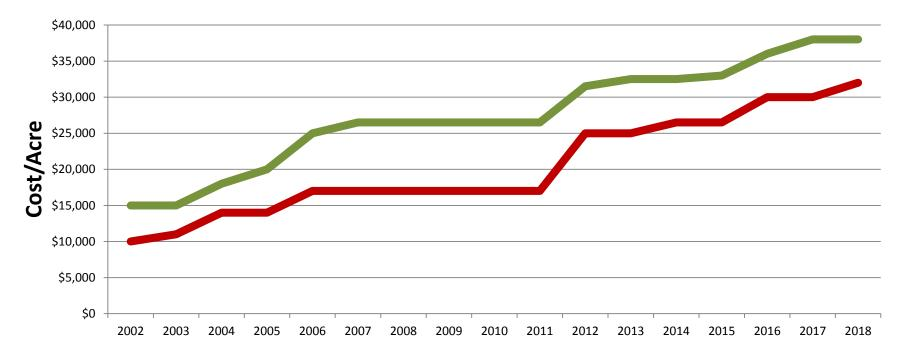
Medjool Dates

Annual Cash Rents





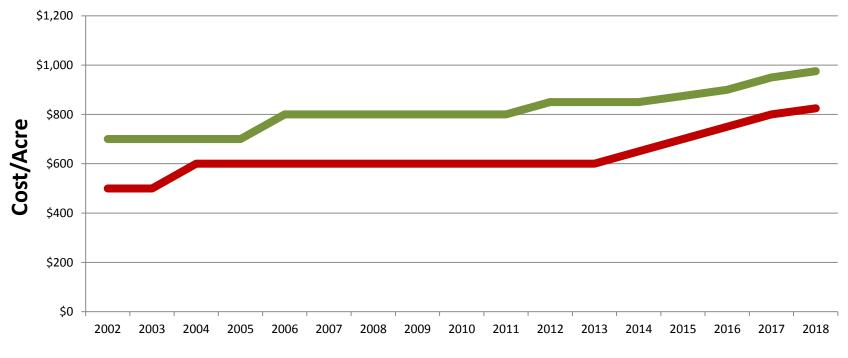
North and South Gila Valleys



Year



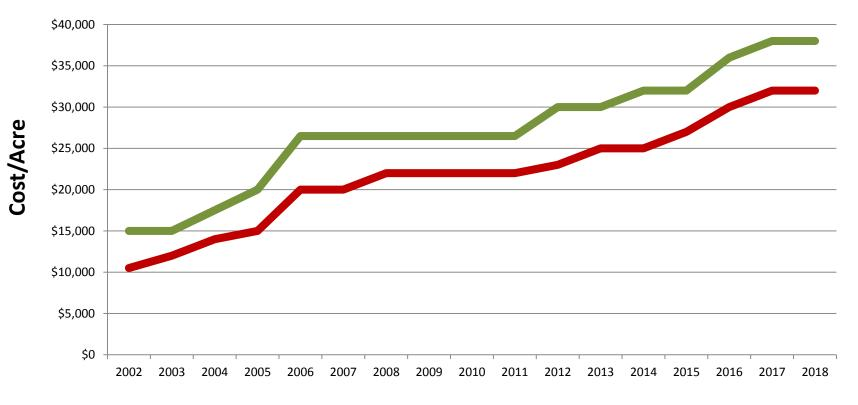
North and South Gila Valleys



Year



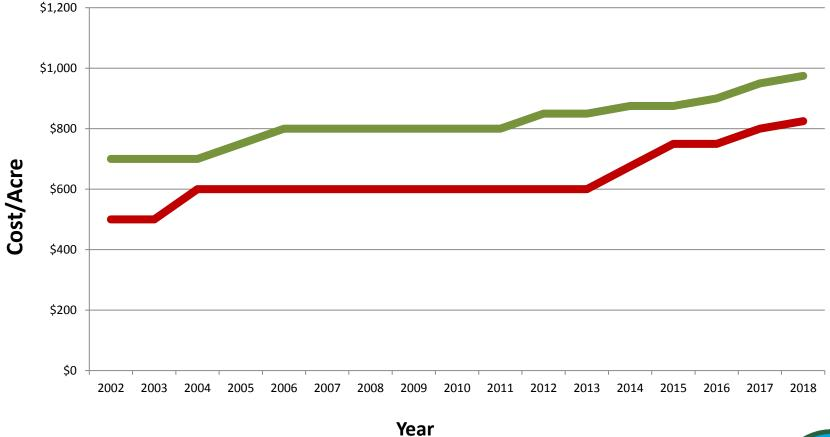
Upper Yuma Valley



Year

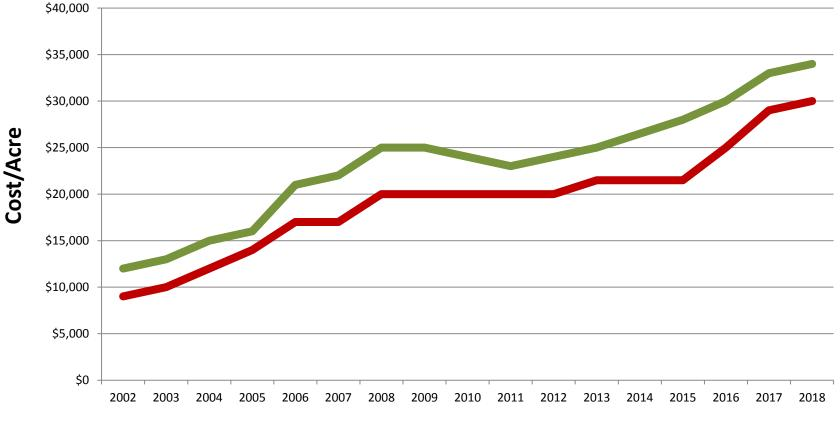


Upper Yuma Valley





Lower Yuma Valley

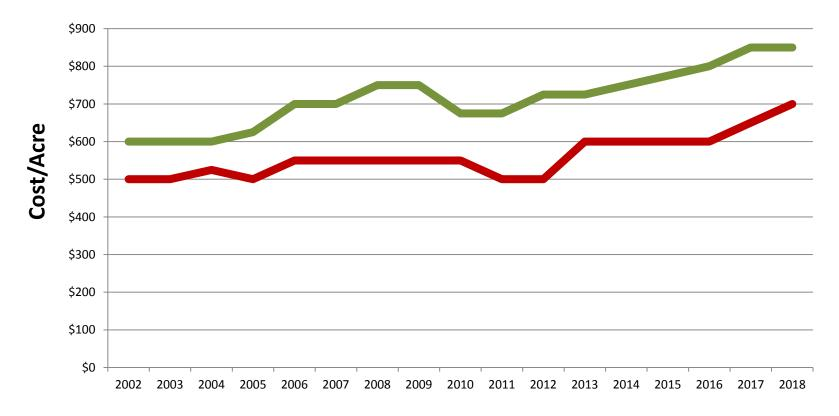






Lower Yuma Valley

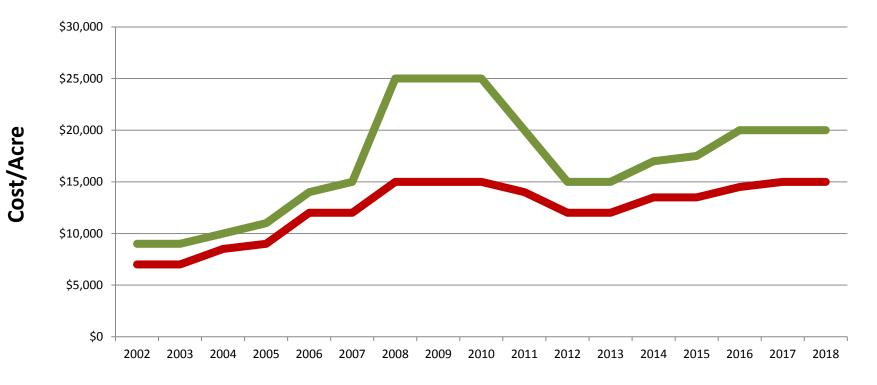
Annual Cash Rents





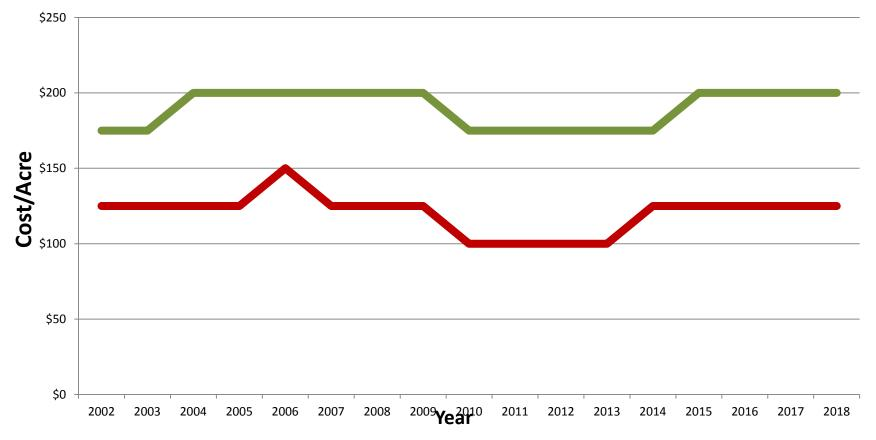
Yuma Mesa Districts

Sale Price/Acre



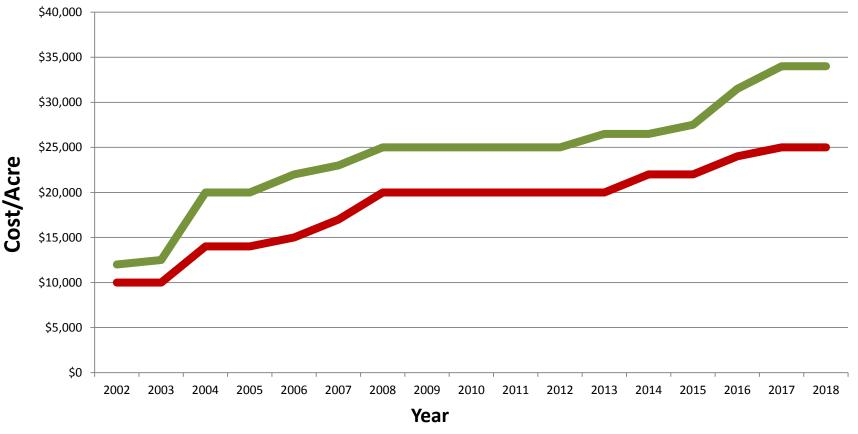


Yuma Mesa Districts



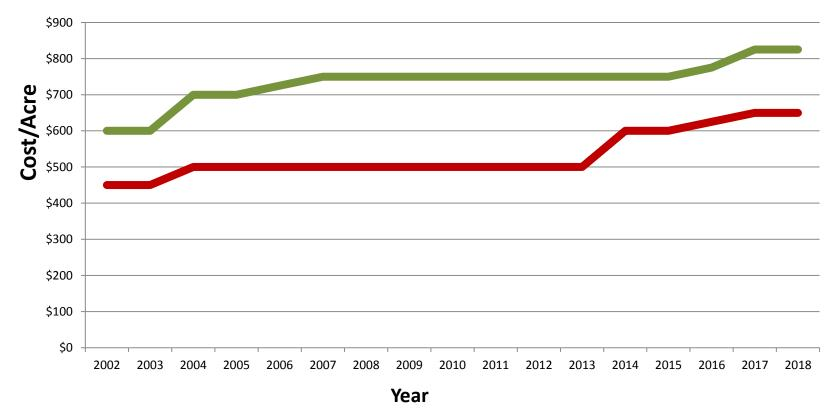


Wellton-Mohawk, Dome Valley





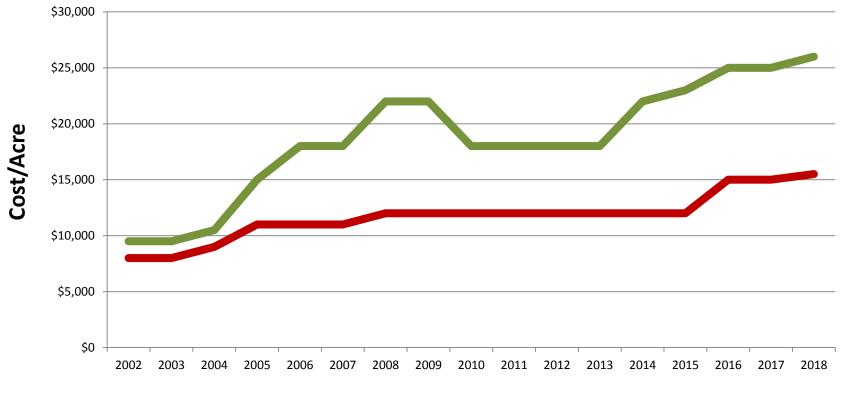
Wellton-Mohawk, Dome Valley





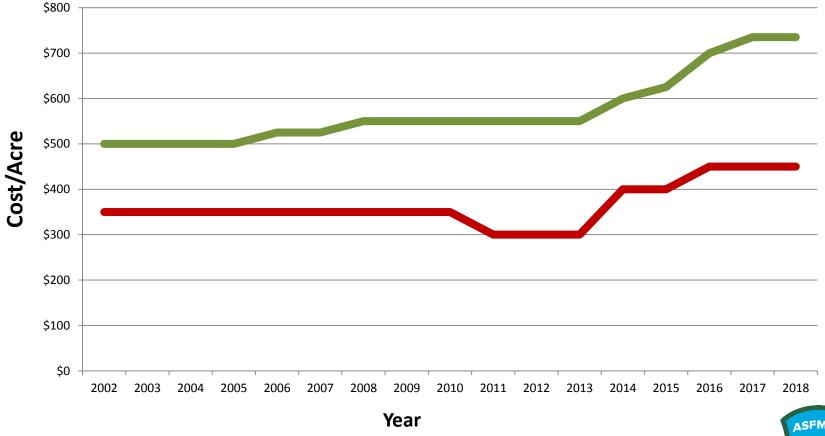
Wellton Area

Sale Price/Acre





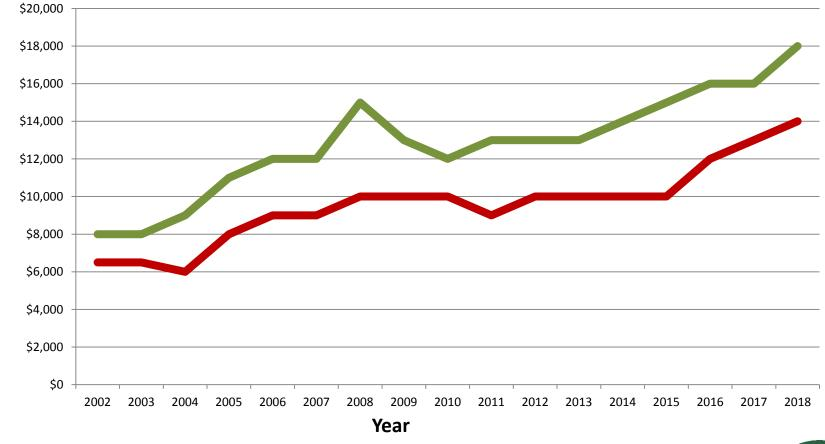
Wellton Area





Roll Area

Sale Price/Acre



Cost/Acre



Roll Area

Annual Cash Rents



Cost/Acre



Texas Hill

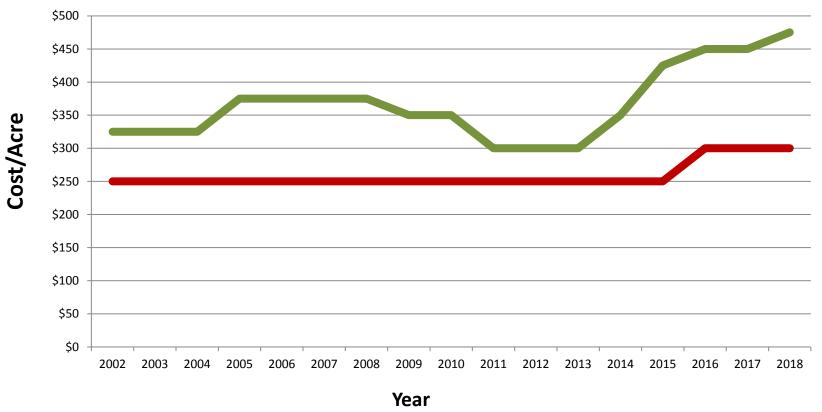
Sale Price/Acre





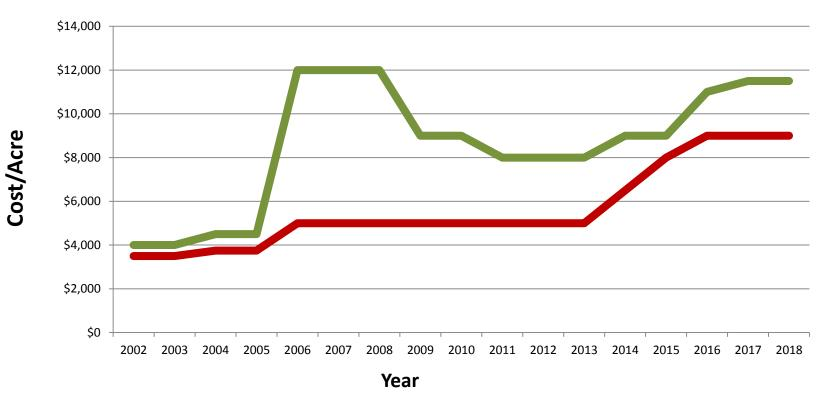
Texas Hill

Annual Cash Rents



ASFMRA Silvce 1929

Wellton Mesa





Wellton Mesa

